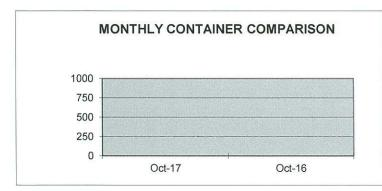
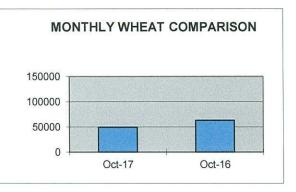
## PORT OF LEWISTON OCTOBER COMPARISON SHIPPING REPORT


SHIPPED	<u>Oct-17</u>	<u>Oct-16</u>	DIFFERENCE	% OF DIFFERENCE
TEU CONTAINERS*	0	0	0	-22%
WHEAT/BARLEY**	49430	63205	-13775	
BREAKBULK**	7500	0	0	





## YEAR TO DATE COMPARISON

SHIPPED	YTD 2017	YTD 2016	DIFFERENCE	% OF DIFFERENCE
TEU CONTAINERS*	0	101	-101	-100.00%
WHEAT/BARLEY**	513,753	543,368	-29615	-5.45%
BREAKBULK**	35000	1,048	0	



\*Twenty Foot Equivalent Units

\*\*Measured in tons

YTD Container Barges shipped by Tidewater (Qty) for Port	0
YTD Bulk Grain Barges shipped by Tidewater (Qty) for Lewis Clark Terminal	155
YTD Barges to Port for Breakbulk cargo	14