# PORT OF LEWISTON CONTAINER SHIPPING REPORT MONTH OF MARCH 2016

	OUTBOUND	OUTBOUND	OUTBOUND	TOTAL	TOTAL
ITEM	BARGE	RAIL	TRUCK	OUTBOUND	INBOUND
BENTONITE					
BOATS					
BOTTLED WATER					
CAN STOCK					
CARTRIDGES					
COMPOUNDS					
EMPTY			6	6	
FOOD PRODUCTS					
FURNITURE					
GAMES					
GARNET SAND					
GOLF BAGS					
GRAIN					
HAY					
HOUSEHOLD ITEMS					
LOG HOMES					
LUMBER					
MACHINERY					
MALT					A 8.51
METAL SCRAP					
MODULAR HOME					
PAPER					
PET PRODUCTS					
PLASTICS					
POTATO FLAKES					
POTTERY					
PULSE					
PUMICE					
RECYLED PLASTICS					
SEED					
TALC					
TOBACCO					
WOODCHIPS					
TOTAL			6	6	

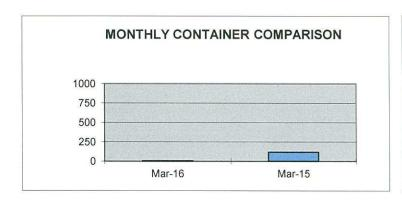
### PORT OF LEWISTON 2016 YEAR TO DATE

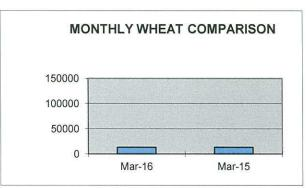
### **CONTAINER SHIPPING REPORT**

ITEM	OUTBOUND BARGE	OUTBOUND RAIL	OUTBOUND TRUCK	TOTAL OUTBOUND	TOTAL
	<u> </u>	TO WE	INOOK	COTDOOND	INDOOND
AIRPLANE					
BENTONITE					
BOATS					
BOTTLED WATER					
CAN STOCK					
CARTRIDGES					
COMPOUNDS					
EMPTY			21	21	
FOOD PRODUCTS					
FURNITURE					
GAMES					
GARNET SAND					
GOLF BAGS					
GRAIN					
HAY					
HOUSEHOLD PRODUCTS		_			
LOG HOMES					
LUMBER					
MACHINERY					
MALT					
METAL SCRAP					
MODULAR HOME					
PAPER					
PET PRODUCTS					
PLASTICS					
POTATO FLAKES					
POTTERY					
PULSE	28			28	
PUMICE					
RECYCLED PLASTICS					
SEED					
TALC					
TOBACCO					
WOODCHIPS					
TOTAL	28		21	49	

#### MONTHLY COMPARISON REPORT

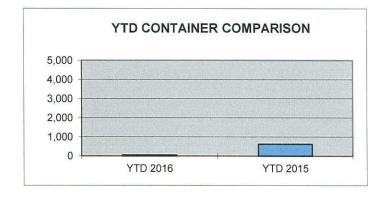
SHIPPED	<u>Mar-16</u>	<u>Mar-15</u>	DIFFERENCE	% OF DIFFERENCE
TEU CONTAINERS*	6	117	-111	-95%
WHEAT/BARLEY**	13262	13029	233	2%

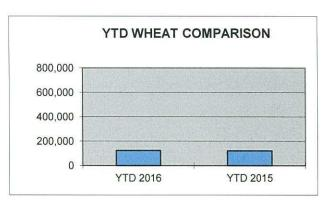




#### YEAR TO DATE COMPARISON

SHIPPED	YTD 2016	YTD 2015	DIFFERENCE	% OF DIFFERENCE
TEU CONTAINERS*	49	620	-571	-92.10%
WHEAT/BARLEY**	123,521	120,825	2696	2.23%





YTD Container Barges shipped by Tidewater (Qty) for Port YTD Bulk Grain Barges shipped by Tidewater (Qty) for Lewis Clark Terminal

2

31

<sup>\*</sup>Twenty Foot Equivalent Units

<sup>\*\*</sup>Measured in tons

# PORT OF LEWISTON COUNTRIES SHIPPED TO FOR THE MONTH OF MARCH 2016